

ANIMA

BELLA FIGURA
THE WORLD'S MOST BEAUTIFUL LIGHTING



"Life is a series of natural and spontaneous changes...Let things flow naturally forward in whatever way they like." Lao Tzu

The Anima Collection is a celebration of the rhythm and vitality that define our world. Each design tells a story of motion and energy, capturing the interplay of light, movement, and the echoes of past dynamism. From the gentle flicker of illumination to bold architectural forms, the collection evokes a sense of life's pulse, resonating with creativity and elegance.

Rooted in this concept, the Anima Collection draws on a diverse spectrum of influences. Retro 70s aesthetics inspire playful fluidity, while the timeless refinement of Art Deco infuses each piece with sophistication, staying true to Bella Figura's signature style. This blend of artistic influences creates a collection that bridges past and present, offering a stunning range of designs to enhance contemporary and classic interiors alike.

Every piece in the collection is crafted with meticulous attention to detail, ensuring not only visual impact but also exceptional quality. Whether you are seeking a statement centrepiece or a subtle accent, the Anima Collection invites you to explore the dynamic beauty of its designs. Perfect for bringing character and individuality to any interior project, these pieces have been thoughtfully designed to inspire and elevate both residential and commercial spaces.

For comprehensive technical information about these creations, or to discover Bella Figura's entire product range, please visit our website at www.bella-figura.com.



STROBE

Striking and sculptural, the Strobe Chandelier is a bold statement in contemporary lighting. Its precisely arranged textured glass blades radiate outward, refracting light in a dynamic interplay of shadow and brilliance. Inspired by movement and rhythm, Strobe captures the essence of modern elegance with its sharp yet fluid design. Suspended from a sleek metal frame, this chandelier transforms any space with its sophisticated presence, whether glowing warmly in the evening or standing as a striking focal point by day. Perfect for interiors that embrace both drama and refinement, the Strobe Chandelier is an illuminated work of art.



STROBE CHANDELIER CL851-100 CLEAR SATIN & BRUSHED GOLD H: 53 cm (20.87") x D: 100 cm (39.37")



STROBE WALL LIGHT WL851 CLEAR SATIN & BRUSHED NICKEL H: 41 cm (16.14") x D: 10.5 cm (4.13")

3

ZOE

The Zoe Chandelier is a captivating centrepiece, showcasing refined craftsmanship and architectural elegance. Inspired by the rhythmic motion of a Zoetrope and the geometric glamour of Art Deco design, its sleek profile and meticulously arranged textured glass prisms create a cascading form that reflects and refracts light with a subtle brilliance. Specifically designed for stairwells, the Zoe's impressive overall height and streamlined silhouette make it the perfect statement piece for spaces that demand both drama and sophistication. Balancing timeless appeal with modern versatility, this chandelier enhances both contemporary and classic interiors with effortless grace.







ZOE

The Zoe Pendant embodies contemporary elegance with its textured, hand-finished glass, designed to enhance the brilliance of faceted glass globes that softly diffuse light. Paired with sleek metalwork, it offers a refined aesthetic for various interiors. Echoing this sophistication, the Zoe Wall Light features the same exquisite glass in a sculptural form, casting a warm, ambient glow. Inspired by modern architecture, its geometric design complements both classic and contemporary spaces. Whether as a statement piece or paired with matching fixtures, the Zoe Wall Light adds understated luxury to any setting.




ZOE PENDANT CL853-PEN CLEAR SATIN & BRUSHED GOLD H: 41 cm (16.15") x D: 21 cm (8.27")



ZOE WALL LIGHT WL853 CLEAR SATIN & BRUSHED GOLD H: 41 cm (16.15") x W: 21 cm (8.27") x D: 10.5 cm (4.13")

7





ETERNITY

The Eternity Chandelier is a masterpiece of modern lighting. This exquisite design features one sided frosted glass panels. Inspired by the mesmerising effect of infinity mirrors, arranged in layered geometric formations. This interplay of texture and light captivates attention from every angle. Our beautiful metalwork lends timeless elegance, perfectly complementing the chandelier's bold yet refined presence. Thoughtfully blending sculptural artistry with a radiant glow, the Eternity Chandelier is a true statement piece. It embodies the collection's essence with its harmonious balance of boldness and serenity, bringing an air of sophistication to any space.



ETERNITY CHANDELIER CL856-100 CLEAR SATIN & BRUSHED BRONZE H: 40 cm (15.78") x W: 100 cm (39.37") x D: 100 cm (39.37")

ETERNITY

The Eternity Wall Light combines refined elegance with contemporary artistry. Crafted from a single piece of moulded frosted glass, it masterfully emulates the appearance of layered plates, creating a subtle interplay of texture and depth. Finished with expertly crafted brass accents, its minimalist yet striking design integrates effortlessly into both modern and classic interiors. The Eternity Wall Light offers soft illumination that enhances the atmosphere with a beautifully balanced glow.



ETERNITY WALL LIGHT
WL856
CLEAR & BRUSHED GOLD
H: 34.4 cm (13.54") x W: 160 cm (62.99") x D: 60 cm (23.62")





MONARCH

The Monarch Chandelier draws inspiration from the delicate beauty of the Monarch butterfly, offering a majestic lighting fixture with a graceful, organic design. Featuring a crown of glass petals that fan outward, this chandelier mimics the soft fluttering of butterfly wings, adding a touch of elegance to any room. Ideal for interiors with lower ceilings, the Monarch Chandelier can be customised to drop less than 50cm. With a ring of internal glass diffusers, it ensures a balanced glow from every angle while maintaining a light, airy presence. Perfect for those seeking both beauty and functionality in a statement light.



MONARCH CHANDELIER CL852-100 SATIN & BRUSHED BRONZE H: 35 cm (13.78") x D: 100 cm (39.37")

MONARCH

The Monarch Wall Light brings the same elegance and grace as its ceiling light counterpart, inspired by the fluttering wings of the Monarch butterfly. Featuring a single, sculpted glass petal, this wall light adds a refined, delicate touch to your space. With its minimalist design, the Monarch Wall Light evokes a sense of natural beauty, perfect for complementing modern interiors or adding a subtle, decorative flair to more traditional spaces.



MONARCH WALL LIGHT WL852 BRONZE & BRUSHED BRONZE H: 32 cm (12.6") x W: 13 cm (5.129") x D: 8 cm (3.15")



MONARCH WALL LIGHT WL852 CLEAR & BRUSHED NICKEL H: 32 cm (12.6") x W: 13 cm (5.129") x D: 8 cm (3.15")



MONARCH WALL LIGHT WL852 SATIN & BRUSHED GOLD H: 32 cm (12.6") x W: 13 cm (5.129") x D: 8 cm (3.15")

,



A luminous expression of movement and artistry, the Spectre Round Chandelier embodies the soul of the Anima Collection fluid and organic. Inspired by the delicate interplay of light and texture, its sculptural form is composed of individually hand-finished glass elements, evoking the graceful motion of cascading fabric or the quiet elegance of a flickering flame. Designed to captivate, the chandeliers soft, diffused illumination creates an intimate ambience, enveloping the space with a warm, glow. The interplay of transparency and opacity lends depth and dimension, making it a striking centrepiece that transforms both contemporary and classic interiors. Crafted with meticulous attention to detail, the Spectre Round Chandelier is available in Clear, Champagne and Bronze, offering versatility while maintaining its signature poetic aesthetic.



SPECTRE ROUND CHANDELIER CL850-RO-100 CHAMPAGNE & CHAMPAGNE SATIN & BRUSHED GOLD H: 53 cm (20.87") x D: 100 cm (39.37")



SPECTRE ROUND CHANDELIER CL850-RO-100 CLEAR & CLEAR SATIN & BRUSHED GOLD H: 53 cm (20.87") x D: 100 cm (39.37")



SPECTRE ROUND CHANDELIER CL850-R0-100 BRONZE & BRONZE SATIN & BRUSHED GOLD H: 53 cm (20.87") x D: 100 cm (39.37")



A captivating balance of fluidity and form, the Spectre Oval Curved Chandelier is an exquisite expression of movement and light. Inspired by organic silhouettes, its cascading glass elements are individually hand-finished. With a gentle interplay of transparency and opacity, the chandelier diffuses light in a warm, ethereal glow, creating an intimate yet striking ambience. Its sculptural elegance makes it a centrepiece in both contemporary and classic interiors, adding depth, dimension, and a quiet sense of drama. Available in Clear, Champagne and Bronze finishes, the Spectre Curved Oval Chandelier embodies the artistry of handcrafted design, transforming spaces with effortless sophistication.



SPECTRE CURVED OVAL CHANDELIER CL850-CO CLEAR & CLEAR SATIN & BRUSHED BRONZE H: 60 cm (23.62") x W: 200 cm (78.74) x D: 40.5 cm (15.94")





SPECTRE CURVED OVAL CHANDELIER CL850-CO CHAMPAGNE & CHAMPAGNE SATIN & BRUSHED BRONZE H: 60 cm (23.62") x W: 200 cm (78.74) x D: 40.5 cm (15.94")

SPECTRE CURVED OVAL CHANDELIER CL850-CO BRONZE & BRONZE SATIN & BRUSHED BRONZE H: 60 cm (23.62") x W: 200 cm (78.74) x D: 40.5 cm (15.94")



The Spectre Pendant captures the essence of movement and light in a sculptural form. Its delicately handcrafted glass panels, reminiscent of cascading fabric, create an interplay of texture and transparency, diffusing a soft, ambient glow. Designed to complement both intimate and expansive spaces, this pendant had an inner glass globe feature bringing a refined yet organic presence, whether positioned alone as a focal point or in a series for a dramatic effect. The fluidity of its silhouette, paired with the gentle illumination, offers a sense of weightlessness, an elegant balance between artistry and function.



SPECTRE PENDANT CL850-PEN CLEAR & BRUSHED NICKEL H: 29.5 cm (11.61") x D: 25 cm (9.84")



SPECTRE PENDANT CL850-PEN CHAMPAGNE & BRUSHED GOLD H: 29.5 cm (11.61") x D: 25 cm (9.84")



SPECTRE PENDANT CL850-PEN BRONZE & BRUSHED BRONZE H: 29.5 cm (11.61") x D: 25 cm (9.84")



A vision of fluidity and light, the Spectre Wall Light evokes the ethereal beauty of flowing fabric, frozen in time through hand-sculpted glass. Its organic form diffuses a soft, ambient glow, casting delicate shadows that shift with the changing light. Hand-sculpted from delicate glass, each piece appears to shift and flow, diffusing illumination in a way that feels both organic and weightless. Designed to bring depth and artistry to interiors, Spectre transforms walls into luminous sculptures, striking the perfect balance between subtle elegance and bold statement.



SPECTRE WALL LIGHT WL850 CLEAR SATIN & BRUSHED BRONZE H: 40 cm (15.74") x W: 18cm (7.09") x D: 10.5 cm (3.93")





2



ORBIS

The Orbis Pendant light blend timeless sophistication with modern artistry. Inspired by celestial orbits, each piece features a beautifully crafted glass sphere with an inner globe design, creating a sense of weightless elegance. Available in Olive, Cacao, and Clear, these luminous pendants appear to float effortlessly, bringing a refined yet contemporary touch to any space.



ORBIS PENDANT
CL854
CLEAR & BRUSHED NICKEL
H: 40 cm (15.74") x D: 40 cm (15.74")



ORBIS PENDANT
CL854
OLIVE & BRUSHED GOLD
H: 40 cm (15.74") x D: 40 cm (15.74")



ORBIS PENDANT
CL854
CACAO & BRUSHED BRONZE
H: 40 cm (15.74") x D: 40 cm (15.74")

STORM

Our Storm Pendant captures the natural beauty of swirling patterns and organic textures, inspired by the dynamic movement of white-water rapids and powerful storms. Each glass globe is individually hand-blown, creating a unique marbled effect that mirrors the energy and motion of a storm. Suspended from a finely detailed metal collar with swirling textures, the Storm Pendant blends bold design with timeless elegance.



STORM PENDANT CL855 MAPLE & BRUSHED GOLD H: 24cm (9.44") x D: 18 cm (7.08")



STORM PENDANT CL855 ANDESITE & BRUSHED NICKEL H: 24cm (9.44") x D: 18 cm (7.08")






STARBURST

An attractive combination of vintage appeal and modern design, the Starburst Wall Light features an embossed linear pattern which explodes from a central point. In parred back contemporary styling, the radiating lines are pressed into a scalloped fan silhouette, drawing clear inspiration from the Art Deco era. The Starburst Wall Light is an example of truly timeless style and offers a warm ambiance for your home.



STARBURST WALL LIGHT WL855 CLEAR & BRUSHED BRONZE H: 26 cm (10.24") x W: 38 cm (14.96") x D: 6.5 cm (2.56")



STARBURST WALL LIGHT WL855 SATIN & BRUSHED BRONZE H: 26 cm (10.24") x W: 38 cm (14.96") x D: 6.5 cm (2.56")

CASCADE

The Cascade Wall Light is a sculptural statement of movement and texture. Its softly undulating glass surface, reminiscent of rippling water, captures and diffuses light with a warm, ambient glow. Crafted with meticulous attention to detail, its organic form adds depth and dimension to any interior. Designed for impact, the Cascade's generous size makes it ideal for larger spaces, from grand hallways to luxurious living areas. Whether installed as a standalone feature or in multiples for a dramatic effect, this striking wall light enhances interiors with a sense of fluidity and refined elegance.



CASCADE WALL LIGHT
WL854

SATIN & BRUSHED GOLD
H: 68 cm (26.77") x W: 11.5 cm (4.53") x D: 15.5 cm (6.1")







MONSOON

The Monsoon Table Lamp offers you the opportunity to harness the power of nature's soothing energy. The crashing rains of this spectacle of the natural world are completely immobilised within an elegant teardrop shaped glass form. Created in an array of elemental colourways, watch as bubbles dance in a rhythmic pattern evoking the sway of raindrops as they fall and bring the hypnotic energy of a refreshing monsoon into your home.



MONSOON TABLE LAMP TL860 CACAO & BRUSHED BRONZE WITH 12" OVAL SHADE H: 35 cm (13.78") x W: 19 cm (7.48") x D: 8.5 cm (3.35")



MONSOON TABLE LAMP TL860 FOREST GREEN & BRUSHED GOLD WITH 12" OVAL SHADE H: 35 cm (13.78") x W: 19 cm (7.48") x D: 8.5 cm (3.35")




MONSOON TABLE LAMP TL860 CLEAR & BRUSHED GOLD WITH 12" OVAL SHADE H: 35 cm (13.78") x W: 19 cm (7.48") x D: 8.5 cm (3.35")



MONSOON TABLE LAMP TL860 AZURE & BRUSHED NICKEL WITH 12" OVAL SHADE H: 35 cm (13.78") x W: 19 cm (7.48") x D: 8.5 cm (3.35")



MONSOON TABLE LAMP TL860 ROSE & BRUSHED NICKEL WITH 12" OVAL SHADE H: 35 cm (13.78") x W: 19 cm (7.48") x D: 8.5 cm (3.35")







WALTZ

The Waltz Table Lamp is adorned with rhythmic swirling glass trails that evoke the graceful movements of the ballroom dance from which it gains its name. This bold creation not only brightens your room but also serves as a captivating centrepiece, its refined posture stands tall and proud while its whirling decoration embodies the beauty and fluidity of a duet dancing the Waltz.



WALTZ TABLE LAMP TL861 PHANTOM & BRUSHED NICKEL WITH 12" TALL DRUM SHADE H: 44.5 cm (17.52") x D: 24 cm (9.45")



WALTZ TABLE LAMP TL861 COCAO & BRUSHED GOLD WITH 12" TALL DRUM SHADE H: 44.5 cm (17.52") x D: 24 cm (9.45")



WALTZ TABLE LAMP TL861 AZURE & BRUSHED NICKEL WITH 12" TALL DRUM SHADE H: 44.5 cm (17.52") x D: 24 cm (9.45")



WALTZ TABLE LAMP TL861 CLEAR & BRUSHED GOLD WITH 12" TALL DRUM SHADE H: 44.5 cm (17.52") x D: 24 cm (9.45")

CONTACT / VISIT US

We would love to host you at our flagship showroom, located at the heart of Design Centre Chelsea Harbour. Please get in touch with us to arrange a visit, or just to talk to one of our Sales team.

LONDON SHOWROOM

G24 Ground Floor, Centre Dome Chelsea Harbour Design Centre Lots Road, Chelsea London SW10 0XE Tel: +44 (0)207 376 4564 showroom@bella-figura.com

UK SOUTHERN AREA SALES MANAGER

Tom Perry Southern England & Wales Tel: 07927 549611 tom@bella-figura.com

UK NORTHERN AREA SALES MANAGER

Chris Gilbert
Northern England, Scotland,
Northern Ireland & Eire
Tel: 07734 391595
chris@bella-figura.com

WAREHOUSE & WORKSHOP

Unit 17 Clopton Park Woodbridge Suffolk IP13 6QT Tel: +44 (0)139 433 7512

EUROPE & REST OF THE WORLD SALES

SALES MANAGER Hannah Kick Mobile Number: +44 (0)792 754 9613 hannah@bella-figura.com export@bella-figura.com

GERMANY & AUSTRIA SALES

Wolfgang & Till Simons GBR Simons Concepts Hirtenweg 14 82031 Gruenwald Germany Tel: Till +49 (0)176 6463 5014 Mobile Number: Wolfgang +49 (0)171 763 1551 till.simons@simons-concepts.de

NORTH AMERICA SALES

ws@simons-concepts.com

Veronica Felstead-Todd VP North & Central America Houston, Texas Tel: 832-296-5015 veronica@bella-figura.com usa@bella-figura.com

For details of your nearest showroom in North America please see our website

www.bella-figura.com